

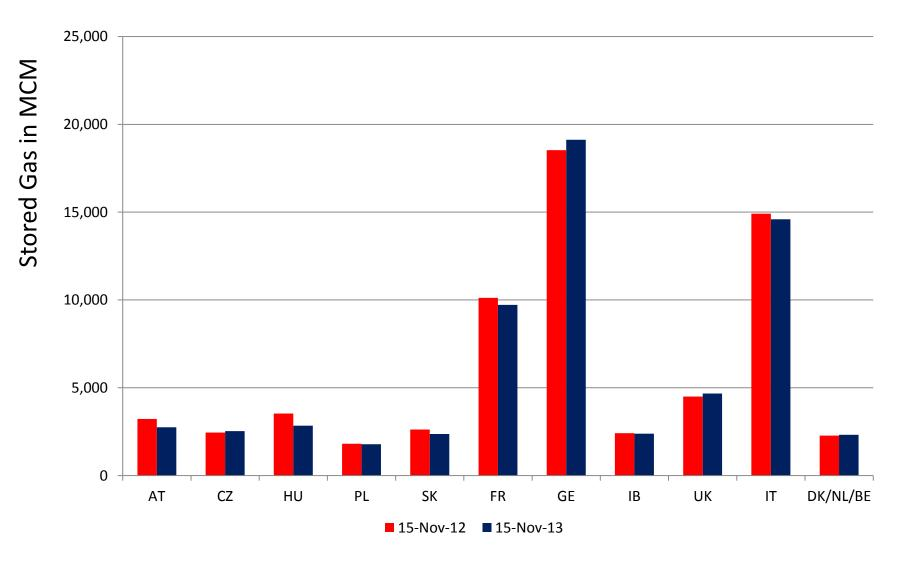
Gas Coordination Group

-status storage levels in Europe-

online meeting 20 Nov. 2013, Philipp Daniel Palada



Storage Levels 15 November - 2012 vs. 2013 -

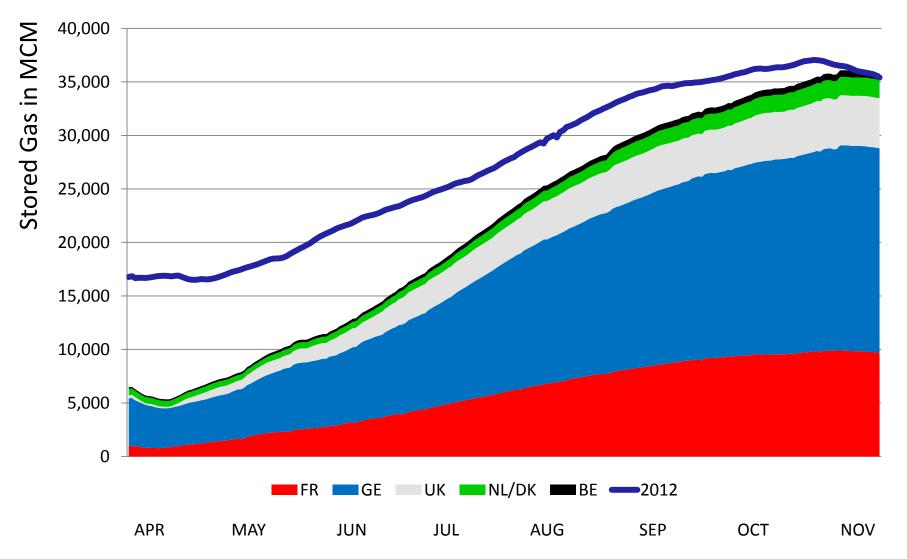


Data taken from AGSI, the **Aggregated Gas Stock Inventory** which delivers online daily data representing approximately 78 BCM, i.e. 87 % of EU technical storage capacity. It shows per country and for 8 defined hub areas the volume in stock as well as the daily injection and withdrawal.



NWE Region

- Development last months vs. 2012-

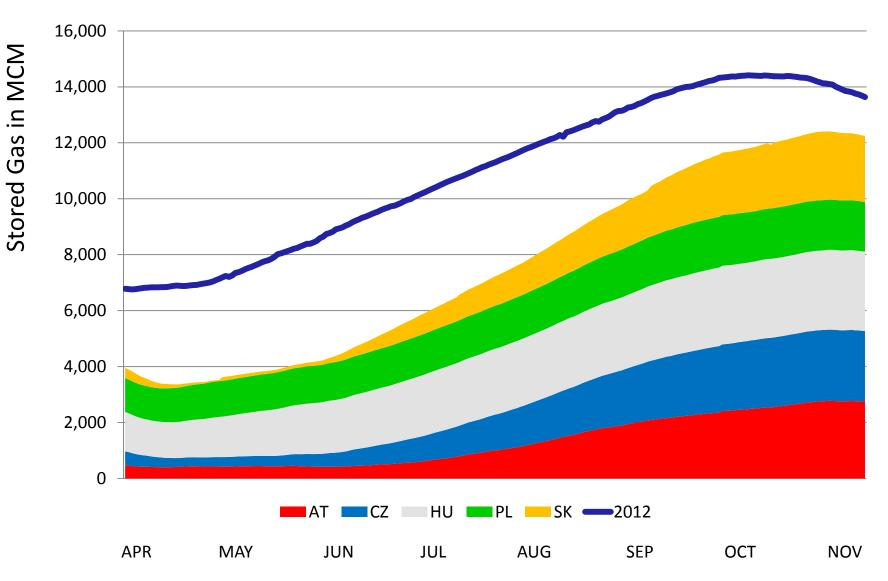


Data taken from AGSI, the **Aggregated Gas Stock Inventory** which delivers online daily data representing approximately 78 BCM, i.e. 87 % of EU technical storage capacity.



CEE Region

- Development last months vs. 2012-



Data taken from AGSI, the **Aggregated Gas Stock Inventory** which delivers online daily data representing approximately 78 BCM, i.e. 87 % of EU technical storage capacity.